FUNCTIONAL MOBILITY ASSESSMENT QUARTERLY REPORT





WHO IS U.S. REHAB?

U.S. Rehab, a division of VGM & Associates, is a membership network of complex rehab providers. Membership with U.S. Rehab gives you access to industry experts who work constantly to provide relevant solutions and support that allow members to increase efficiency and profitability.

Freedom Mobility Center LLC (U38987)

About This Report

The data included in this quarterly report was compiled on 04/17/2020. Providers can use the information in this report to market to referral sources and within provider accreditation policies and procedures, quality assurance, and site survey recertification.

The Functional Mobility Assessment (FMA) is a webbased outcomes tool developed in partnership with U.S. Rehab, VGM Group and University of Pittsburgh. The tool measures a patient's satisfaction to perform Mobility-Related Activities of Daily Living (MRADL) in their old equipment versus their new equipment.

fma.usrehab.com

Our Program

Each year, U.S. Rehab helps providers bring independence and mobility to patients from varied backgrounds. The FMA, as managed by U.S. Rehab, is a true outcomes tool. Managing patients' care plans and product utilization to help reduce health deterioration and increase patient healthy days.



Glossary: Item Descriptions and Definitions

Item Description	Item Definition
Total Cases	Complete Count of cases within sample population
Time from Initial Evaluation to Delivery (Days)	Average timespan between initial evaluation and delivery of new device
Time from Delivery to Follow-up FMA (Days)	Average timespan between delivery of new device to follow-up (i.e. Time 2) call
Total Data Collectors	Count of individuals collecting data (i.e. ATP, clinician, supplier)
Clients with ATP Involved with Baseline Equipment	Count of individuals that received their original device (i.e. Time 1) from an ATP
Year of Birth	Average year of birth within sample/population
Year of Primary Diagnosis Onset	Average year of diagnosis within sample/population
Height (in.)	Average height of sample/population
Weight (lbs.)	Average weight of sample/population
BMI (kg/m2)	Average body mass index of sample/population
FMA Forms Completed	FMA forms completed (could be different from total cases)
FMA Total Score (%)	Total score of all 10 items of FMA in percentage
Total Cases	Complete count of cases within sample/population
Active Clients	Complete count of clients that are "active" due to a successful follow-up within sample/population
Not Active Clients	Complete count of clients that are "not active" due to unsuccessful follow-up

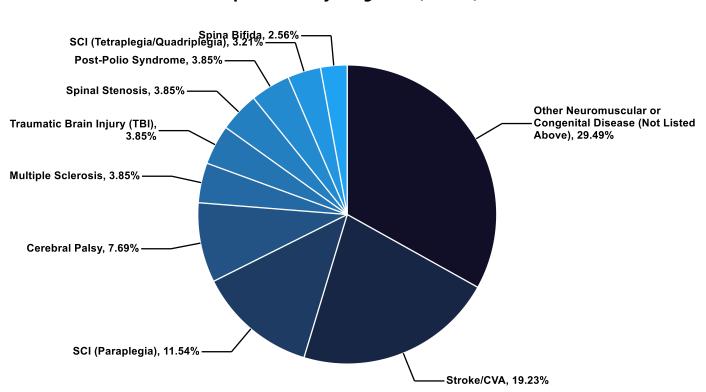
Data Report

	Freedom Mobility Center	Total Sample
Total Cases	156	5385
Time from Initial Evaluation to Delivery (Days)	30.65	75.90
Time from Delivery to Follow Up FMA (Days)	57.77	69.27
Total Data Collectors	2	287
Clients with ATP Involved with Baseline Equipment	44	1564
Average Year of Birth	1961	1959
Average Year of Primary Diagnosis Onset	2002	2002
Time 1		
Average Height (Inches)	66.28	65.63
Average Weight (Lbs)	192.83	189.97
Average BMI (kg/m²)	31.47	31.93
FMA Forms Completed	134	5385
FMA Total Score (%)	30.19 (50.40%)	29.26 (50.44%)
Time 2		
Total Cases	67	1894
Average Height (Inches)	65.96	65.79
Average Weight (Lbs.)	194.18	197.19
Average BMI (kg/m²)	31.98	33.01
Active Clients	67	1888
Not Active Clients	-	6
FMA Forms Completed	67	1876
FMA Total Score (%)	54.34 (90.57%)	53.14 (88.94%)
Time 3		
Total Cases	29	1128
Time from Delivery to Follow Up FMA (Days)	131.46 (SD = 68.61)	152.06 (SD = 74.45)
Average Height (Inches)	66.14	66.19
Average Weight (Lbs.)	195.03	201.23
Average BMI (kg/m²)	31.92	33.27
Active Clients	29	1127
Not Active Clients	-	1
FMA Forms Completed	28	1123
FMA Total Score (%)	55.68 (92.80%)	53.55 (89.41%)

Data Report

Time 4		
Total Cases	18	707
Time from Delivery to Follow Up FMA (Days)	234.28 (SD = 76.21)	259.75 (SD = 86.25)
Average Height (Inches)	65.50	65.94
Average Weight (Lbs.)	180.11	202.13
Average BMI (kg/m²)	30.20	33.54
Active Clients	18	707
Not Active Clients	-	0
FMA Forms Completed	17	703
FMA Total Score (%)	54.71 (91.18%)	53.61 (89.48%)
Time 5		
Total Cases	1	351
Time from Delivery to Follow Up FMA (Days)	387.00 (SD = 0.00)	449.97 (SD = 86.07)
Average Height (Inches)	64.00	65.79
Average Weight (Lbs.)	170.00	199.95
Average BMI (kg/m²)	29.88	33.41
Active Clients	1	351
Not Active Clients	-	0
FMA Forms Completed	1	351
FMA Total Score (%)	53.00 (88.33%)	53.32 (88.94%)
Time 6		
Total Cases	-	100
Time from Delivery to Follow Up FMA (Days)	-	828.91 (SD = 80.05)
Average Height (Inches)	-	66.09
Average Weight (Lbs.)	-	199.11
Average BMI (kg/m²)	-	33.10
Active Clients	-	100
Not Active Clients	-	0
FMA Forms Completed	-	99
FMA Total Score (%)	-	53.27 (88.79%)

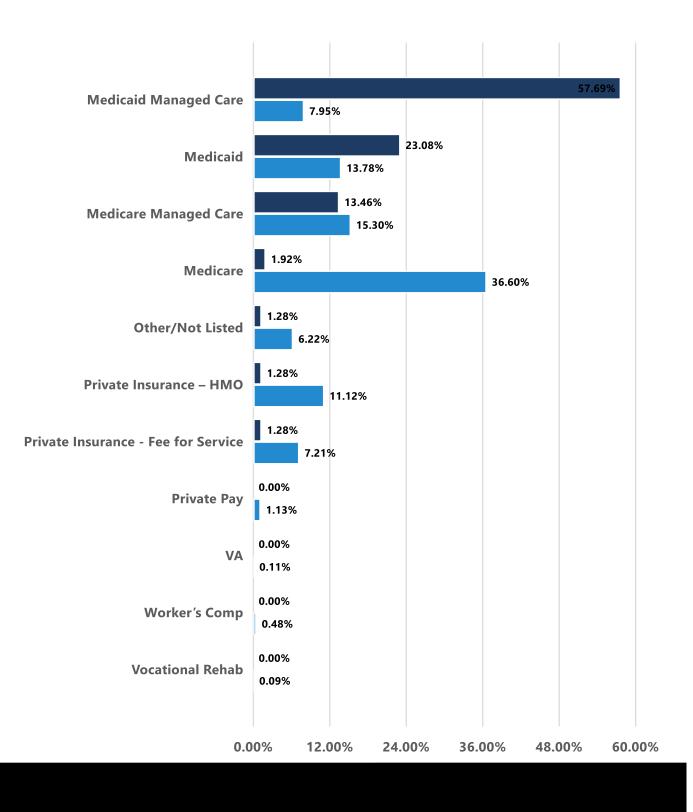
Top 10 Primary Diagnosis



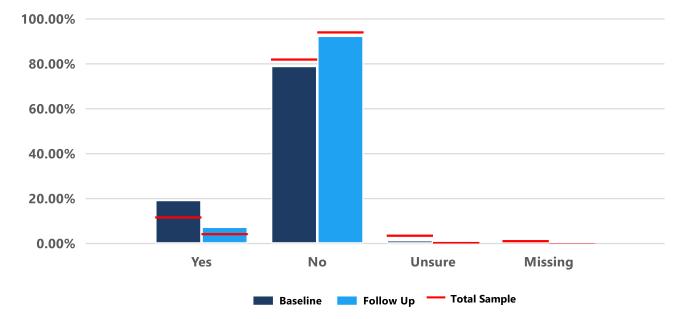
Primary Diagnosis	Freedom Mobility (n=156)	Total Sample (n=5385)
Other Neuromuscular or Congenital Disease (Not Listed Above)	29.49%	20.76%
Stroke/CVA	19.23%	11.10%
SCI (Paraplegia)	11.54%	7.71%
Cerebral Palsy	7.69%	8.51%
Multiple Sclerosis	3.85%	6.02%
Traumatic Brain Injury (TBI)	3.85%	1.62%
Spinal Stenosis	3.85%	2.19%
Post-Polio Syndrome	3.85%	1.30%
SCI (Tetraplegia/Quadriplegia)	3.21%	3.47%
Spina Bifida	2.56%	2.36%

Funding Source

Funding Source (n=156)



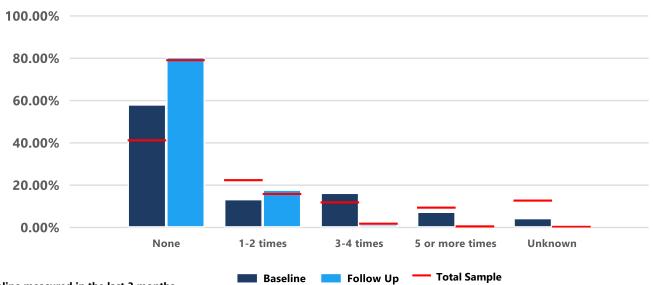
Current Skin Breakdown



Current Skin Breakdown at Baseline (n=67) and Follow Up (n=67)

	Current Skin Breakdown	Freedom Mobility	Total Sample
Baseline	Yes	19.40%	12.09%
	No	79.10%	82.42%
	Unsure	1.49%	3.96%
	Missing	0.00%	1.53%
	Ν	67	1894
Follow Up	Yes	7.46%	4.65%
	No	92.54%	94.51%
	Unsure	0.00%	0.69%
	Missing	0.00%	0.16%
	Ν	67	1894

Fall Frequency

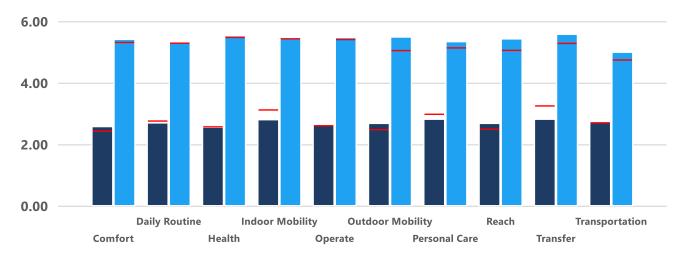


Fall Frequency at Baseline (n=67) and Follow Up (n=67)

* Baseline measured in the last 3 months ** Follow Up measured since last evaluation

Fall Frequency Freedom Mobility Total Sample Baseline None 58.21% 41.71% 1-2 times 13.43% 22.86% 3-4 times 16.42% 12.35% 5 or more times 7.46% 9.87% Unknown 4.48% 13.20% Ν 67 1894 Follow Up None 80.60% 79.59% 1-2 times 17.91% 16.34% 3-4 times 1.49% 2.27% 5 or more times 0.00% 1.00% Unknown 0.00% 0.79% Ν 67 1891

FMA Scores

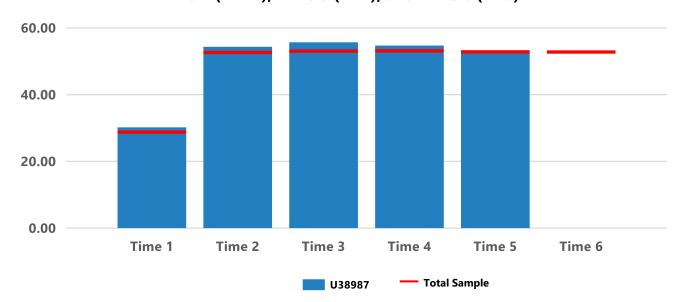


FMA Scores at Baseline (n=67) Compared with Follow Up (n=67)

Baseline Follow Up — Total Sample

	Category	Freedom Mobility	Total Sample
Baseline	Comfort	2.61	2.51
	Daily Routine	2.73	2.84
	Health	2.59	2.65
	Indoor Mobility	2.84	3.20
	Operate	2.66	2.69
	Outdoor Mobility	2.72	2.56
	Personal Care	2.85	3.06
	Reach	2.72	2.57
	Transfer	2.85	3.33
	Transportation	2.76	2.78
	Ν	67	1894
Follow Up	Comfort	5.45	5.39
	Daily Routine	5.33	5.37
	Health	5.57	5.55
	Indoor Mobility	5.49	5.51
	Operate	5.51	5.49
	Outdoor Mobility	5.52	5.13
	Personal Care	5.37	5.22
	Reach	5.46	5.14
	Transfer	5.61	5.36
	Transportation	5.03	4.82
	N	67	1894

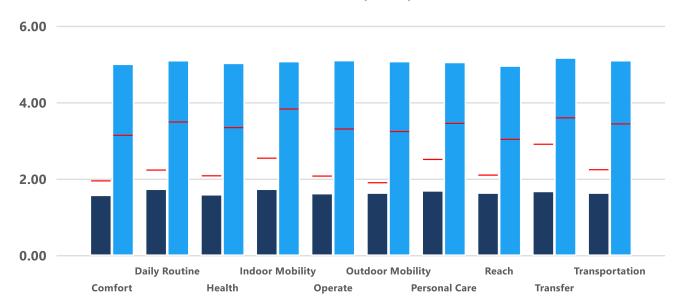
FMA Scores



FMA Scores at Baseline (n=156) Compared with Follow Up (n=67), Time 3 (n=29),
Time 4 (n=18). Time 5 (n=1). and Time 6 (n=0)

	Freedom Mobility	Total Sample
Time 1	30.19	29.26
N	156	5385
Time 2	54.34	53.14
N	67	1894
Time 3	55.68	53.55
N	29	1128
Time 4	54.71	53.61
N	18	707
Time 5	53.00	53.32
N	1	351
Time 6	-	53.27
N	0	100

FMA Scores

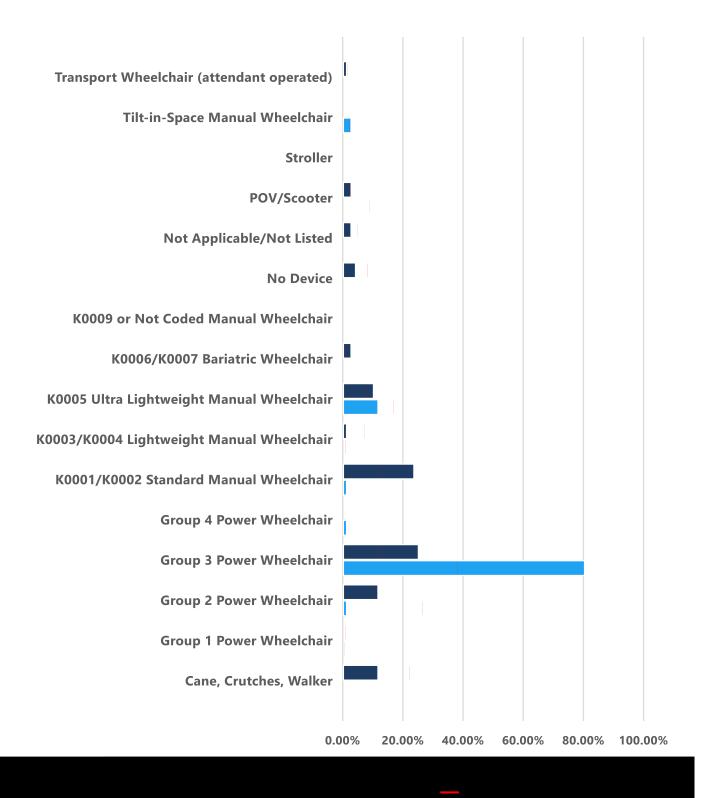


FMA Scores at Baseline with ATP Involvement (n=44) Compared with No ATP Involvement (n=75)

	Without ATP Involved		
	Category	Freedom Mobility	Total Sample
Without ATP Involved	Comfort	1.59	2.01
	Daily Routine	1.75	2.29
	Health	1.61	2.14
	Indoor Mobility	1.75	2.60
	Operate	1.64	2.13
	Outdoor Mobility	1.65	1.96
	Personal Care	1.71	2.57
	Reach	1.65	2.16
	Transfer	1.70	2.97
	Transportation	1.65	2.30
	Ν	75	2374
With ATP Involved	Comfort	5.02	3.20
	Daily Routine	5.12	3.55
	Health	5.05	3.40
	Indoor Mobility	5.09	3.89
	Operate	5.12	3.37
	Outdoor Mobility	5.09	3.30
	Personal Care	5.07	3.51
	Reach	4.98	3.09
	Transfer	5.19	3.66
	Transportation	5.12	3.50
	N	44	1564

Equipment

Equipment at Baseline (n=67) and Follow Up (n=67)



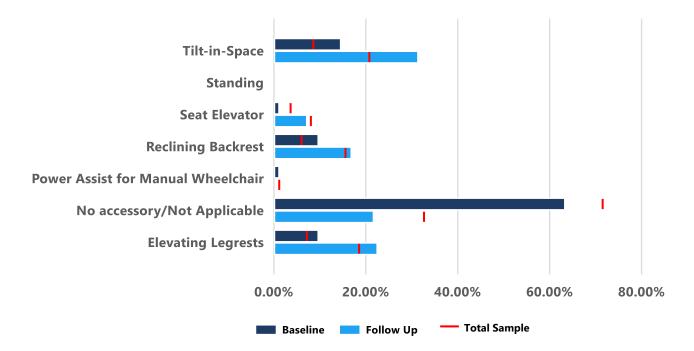
11

Equipment

	Equipment	Freedom Mobility	Total Sample
Baseline	Transport Wheelchair (attendant operated)	1.49%	2.11%
	Tilt-in-Space Manual Wheelchair	0.00%	0.74%
	Stroller	0.00%	0.69%
	POV/Scooter	2.99%	3.06%
	Not Applicable/Not Listed	2.99%	5.49%
	No Device	4.48%	8.82%
	K0009 or Not Coded Manual Wheelchair	0.00%	0.21%
	K0006/K0007 Bariatric Wheelchair	2.99%	1.32%
	K0005 Ultra Lightweight Manual Wheelchair	10.45%	8.39%
	K0003/K0004 Lightweight Manual Wheelchair	1.49%	7.66%
	K0001/K0002 Standard Manual Wheelchair	23.88%	13.41%
	Group 4 Power Wheelchair	0.00%	0.42%
	Group 3 Power Wheelchair	25.37%	13.25%
	Group 2 Power Wheelchair	11.94%	10.45%
	Group 1 Power Wheelchair	0.00%	1.27%
	Cane, Crutches, Walker	11.94%	22.70%
	Ν	67	1894
Follow Up	Transport Wheelchair (attendant operated)	0.00%	0.05%
	Tilt-in-Space Manual Wheelchair	2.99%	2.59%
	Stroller	0.00%	0.74%
	POV/Scooter	0.00%	9.29%
	Not Applicable/Not Listed	0.00%	0.32%
	K0009 or Not Coded Manual Wheelchair	0.00%	0.16%
	K0006/K0007 Bariatric Wheelchair	0.00%	0.26%
	K0005 Ultra Lightweight Manual Wheelchair	11.94%	17.37%
	K0003/K0004 Lightweight Manual Wheelchair	0.00%	1.48%
	K0001/K0002 Standard Manual Wheelchair	1.49%	0.58%
	Group 4 Power Wheelchair	1.49%	0.58%
	Group 3 Power Wheelchair	80.60%	38.60%
	Group 2 Power Wheelchair	1.49%	26.87%
	Group 1 Power Wheelchair	0.00%	0.90%
	Cane, Crutches, Walker	0.00%	0.21%
	N	67	1894

Accessories

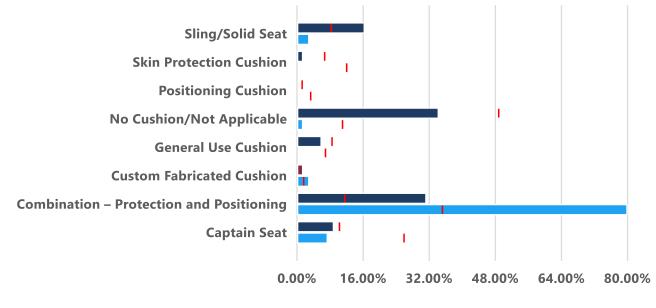
Accessories at Baseline (n=67) and Follow Up (n=67)



	Accessories	Freedom Mobility	Total Sample
Baseline	Tilt-in-Space	14.63%	9.07%
	Standing	0.00%	0.09%
	Seat Elevator	1.22%	4.13%
	Reclining Backrest	9.76%	6.51%
	Power Assist for Manual Wheelchair	1.22%	0.49%
	No accessory/Not Applicable	63.41%	72.03%
	Elevating Legrests	9.76%	7.68%
	N	67	1894
Follow Up	Tilt-in-Space	31.45%	21.27%
	Standing	0.00%	0.26%
	Seat Elevator	7.26%	8.55%
	Reclining Backrest	16.94%	16.07%
	Power Assist for Manual Wheelchair	0.00%	1.66%
	No accessory/Not Applicable	21.77%	33.16%
	Elevating Legrests	22.58%	19.04%
	N	67	1894

Cushion

Cushion at Baseline (n=67) and Follow Up (n=67)



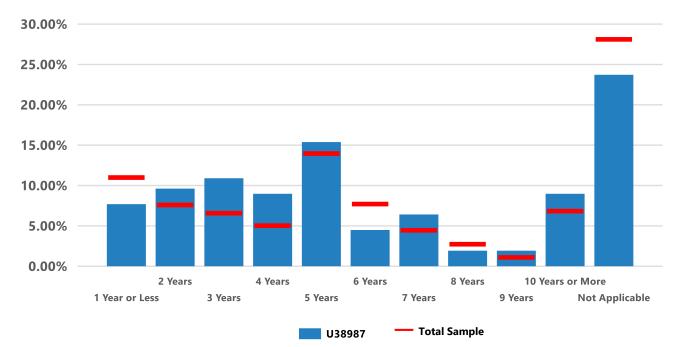
Baseline 📃 Follow Up

Total Sample

	Cushion	Freedom Mobility	Total Sample
Baseline	Sling/Solid Seat	16.42%	8.76%
	Skin Protection Cushion	1.49%	7.18%
	Positioning Cushion	0.00%	1.74%
	No Cushion/Not Applicable	34.33%	49.31%
	General Use Cushion	5.97%	8.98%
	Custom Fabricated Cushion	1.49%	1.21%
	Combination – Protection and Positioning	31.34%	12.04%
	Captain Seat	8.96%	10.77%
	Ν	67	1894
Follow Up	Sling/Solid Seat	2.99%	0.58%
	Skin Protection Cushion	0.00%	12.51%
	Positioning Cushion	0.00%	3.80%
	No Cushion/Not Applicable	1.49%	11.51%
	General Use Cushion	0.00%	7.39%
	Custom Fabricated Cushion	2.99%	2.11%
	Combination – Protection and Positioning	85.07%	35.69%
	Captain Seat	7.46%	26.40%
	Ν	67	1894

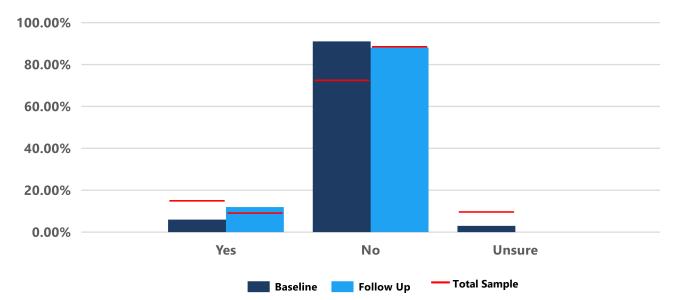
Device Age

Device Age at Baseline (n=156)



Device Age	Freedom Mobility (n=156)	Total Sample (n=5385)
1 Year or Less	7.69%	11.44%
2 Years	9.62%	8.04%
3 Years	10.90%	7.02%
4 Years	8.97%	5.48%
5 Years	15.38%	14.41%
6 Years	4.49%	8.15%
7 Years	6.41%	4.90%
8 Years	1.92%	3.18%
9 Years	1.92%	1.54%
10 Years or More	8.97%	7.28%
Not Applicable	23.72%	28.56%

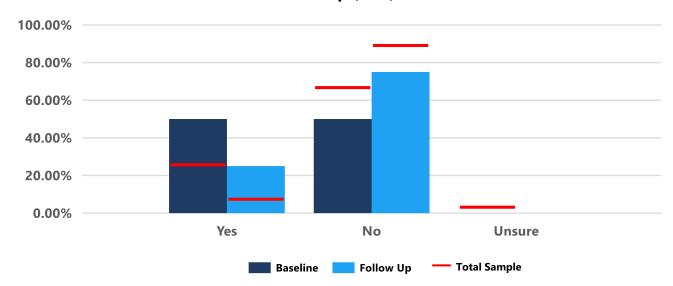
Patient Readmittance



Patient Readmittance at Baseline (n=67) and Follow Up (n=67)

	Patient Readmittance	Freedom Mobility	Total Sample
Baseline	Yes	5.97%	15.95%
	Νο	91.04%	73.44%
	Unsure	2.99%	10.61%
	Ν	67	1894
Follow Up	Yes	11.94%	10.10%
	Νο	88.06%	89.48%
	Unsure	0.00%	0.42%
	Ν	67	1891

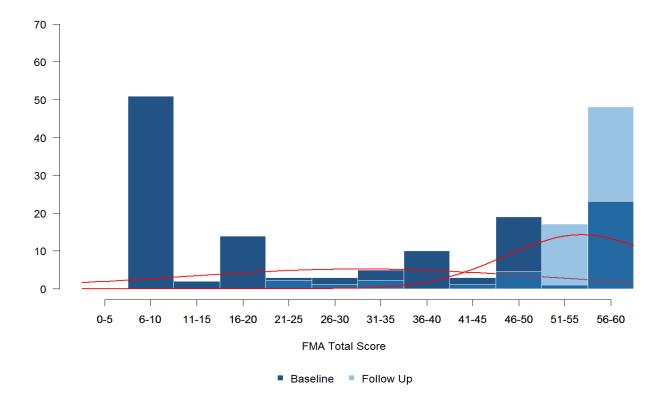
Patient Readmittance Due To Seating & Mobility Incident



Patient Readmittance Due To Seating and Mobility Incident at Baseline (n=4) and Follow Up (n=8)

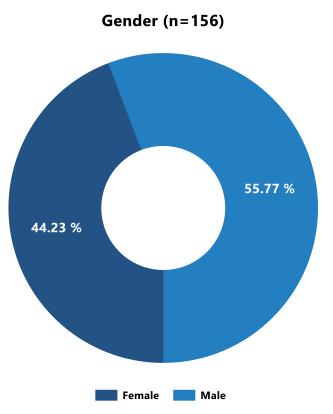
	Patient Readmittance Due To Seating & Mobility Incident	Freedom Mobility	Total Sample
Baseline	Yes	50.00%	27.15%
	Νο	50.00%	68.21%
	Unsure	0.00%	4.64%
	Ν	4	302
Follow Up	Yes	25.00%	8.90%
	Νο	75.00%	90.58%
	Unsure	0.00%	0.52%
	Ν	8	191

The Distribution of FMA Total Scores



The Distribution of FMA Total Scores at Baseline (n=156) and Follow Up (n=67)

Gender



Reasons for Not-Active Clients

	Reasons for Not-Active Clients	Freedom Mobility	Total Sample
Time 2	Change in status (i.e. no longer appropriate for recommended device)		1
	Unable to contact client (i.e. contact information changed)		3
	Environmental/Accessibility Issue		1
	Unknown		1
	Ν	0	6
Time 3	Unable to contact client (i.e. contact information changed)		1
	Ν	0	1



0.

Contact Us to Learn More fma.usrehab.com ★ 800.987.7342

